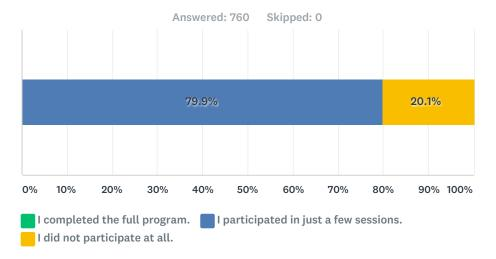
n = 3,121, 750 responses, 24.4% response rate, +/- 3.1% margin of error, 95% confidence level

QI Describe your involvement in ACE during the 2016-2017 academic year.



Q2 My high school is nearest to which of the following ACE affiliates (chapters)?

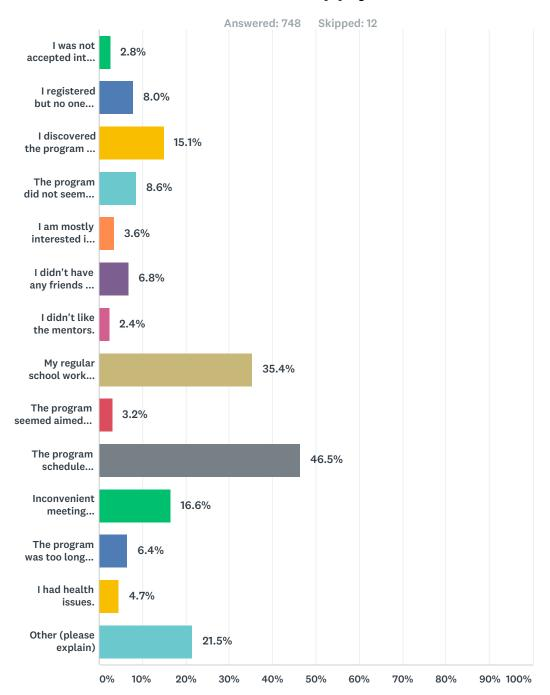
Answered: 736 Skipped: 24

Answer Choices	Responses	
AL Birmingham	1.9%	14
AZ Phoenix	1.5%	11
CA Inland Empire	0.3%	2
CA Los Angeles	9.1%	67
CA San Diego	3.9%	29
CA S.F. Bay Area (incl. Oakland, San Jose, Contra Costa)	3.8%	28
CO Denver	1.1%	8
CT Bridgeport/Stratford/Trumbull	0.1%	1
CT Hartford	0.4%	3
CT New Britain	0.1%	1
CT New Haven	0.5%	4
CT Southington	0.0%	0
CT Waterbury	0.0%	0
Delaware	0.5%	4
District of Columbia	1.2%	9
FL Broward County	1.0%	7
FL Central Area (Orlando)	2.2%	16
FL Dade County	0.4%	3
FL Northeast (Jacksonville)	0.5%	4
FL Palm Beach/Martin County	0.7%	5
FL Polk County	0.1%	1
FL Sarasota	0.1%	1
FL Tampa	0.0%	0
GA Atlanta	1.4%	10
HI Honolulu	0.3%	2
IA Des Moines	1.1%	8
IA Eastern Iowa	0.0%	0
IL Chicago	2.2%	16
IN Indianapolis	0.7%	5
•		
KY Lexington	0.4%	3

KY Louisville	0.5%	
LA New Orleans	0.0%	
MA Boston/Cambridge	2.9%	
MD Annapolis	1.0%	
MD Baltimore	1.8%	
MD Calvert County	0.1%	
MD Eastern Shore	0.4%	
MD Frederick	0.5%	
MD Montgomery, Prince Georges counties	1.5%	
ME Portland	0.5%	
MI Detroit	0.0%	
MI Mt. Clemens	0.0%	
MI St. Joseph/Benton Harbor	0.1%	
MN Twin Cities	0.5%	
MO Kansas City	0.1%	
MO St. Louis	0.7%	
NC Charlotte	3.3%	
NC Raleigh/Durham	1.2%	
Nebraska (Omaha)	0.5%	
Nevada	0.3%	
New Jersey	2.0%	
NY Greater New York City	16.3%	
NY Hudson Valley	2.4%	
NY Rochester	0.8%	
NY Upstate Albany	0.5%	
OH Cleveland	0.8%	
OH Columbus	0.0%	
OR Portland	1.0%	
PA Cumberland County	0.4%	
PA Dauphin County	0.1%	
PA Lancaster County	0.0%	
PA Lehigh Valley	0.7%	
PA Philadelphia (Eastern PA)	3.4%	
PA Pittsburgh	0.1%	

PA York County	0.1%	
PR San Juan	0.3%	
RI Providence/Northern RI	1.5%	
SC Charleston	0.1%	
SC Upstate (Greenville)	0.0%	
TN Chattanooga and SE Tennessee	0.5%	
TN Nashville	1.9%	
TX Austin	1.8%	
TX Dallas	1.9%	
TX North Dallas	0.4%	
TX Fort Worth	0.7%	
TX Houston	2.6%	
TX San Antonio	2.2%	
UTAH	0.1%	
VA Arlington, Fairfax, Prince William counties + Alexandria	1.0%	
VA Central (Richmond, Glen Allen, Charlottesville)	0.0%	
WA Seattle	4.1%	
NOT CERTAIN	0.5%	
ral .		

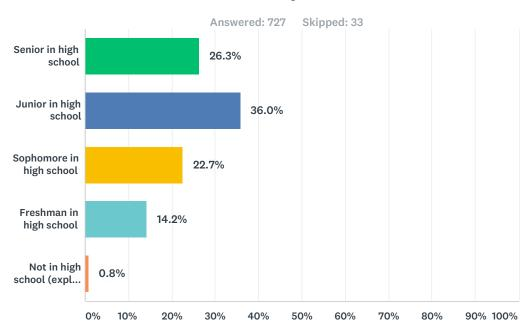
Q3 Why didn't you start or complete the ACE program? (check ALL that apply)



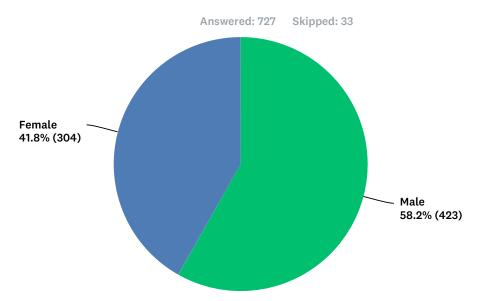
swer Choices		Responses	
I was not accepted into the program.	2.8%	2	
I registered but no one followed up with me.	8.0%	60	
I discovered the program did not fit my interests.	15.1%	11:	
The program did not seem worthwhile.	8.6%	6	
I am mostly interested in the skilled trades or crafts (e.g., carpentry) and did not see this covered in ACE.	3.6%	2	

I didn't have any friends in the program.	6.8%	
I didn't like the mentors.	2.4%	
My regular school work became too demanding.	35.4%	2
The program seemed aimed mostly at kids heading for college.	3.2%	
The program schedule conflicted with my extracurricular or personal activities.	46.5%	3
Inconvenient meeting location or other transportation issues.	16.6%	,
The program was too long or demanded too much time.	6.4%	
I had health issues.	4.7%	
Other (please explain)	21.5%	
al Respondents: 748		

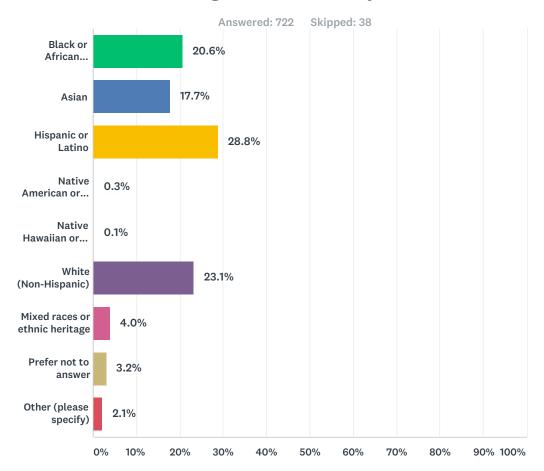
Q4 Currently I am a ...



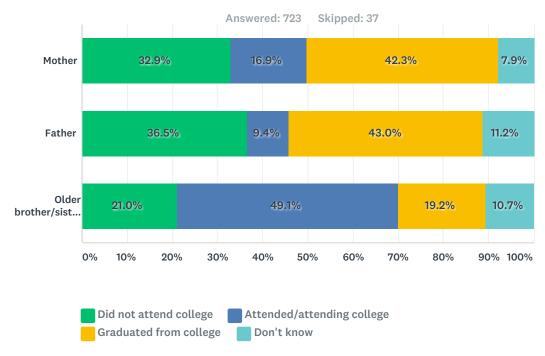
Q5 Indicate your gender.



Q6 Which of the following best describes your race or ethnic heritage? (select only one)

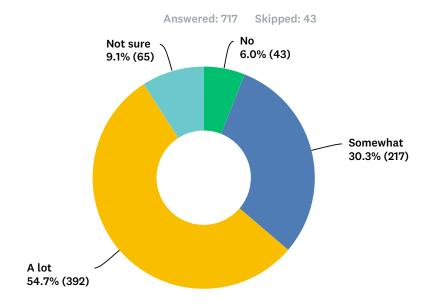


Q7 What is your family's educational background? (If you do not have an older sibling, ignore that line.)

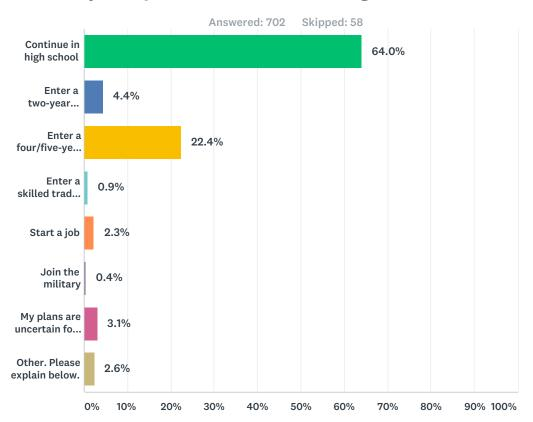


	Did not attend college	Attended/attending college	Graduated from college	Don't know	Total
Mother	32.9% 237	16.9% 122	42.3% 305	7.9% 57	721
Father	36.5% 257	9.4% 66	43.0% 303	11.2% 79	705
Older brother/sister, if any	21.0% 104	49.1% 243	19.2% 95	10.7% 53	495

Q8 Although you did not complete or start the ACE program, are you still interested in pursuing a career related to architecture, engineering and construction?

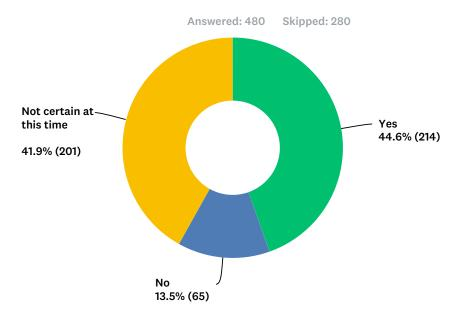


Q9 What are your plans for this coming fall? (select only one)



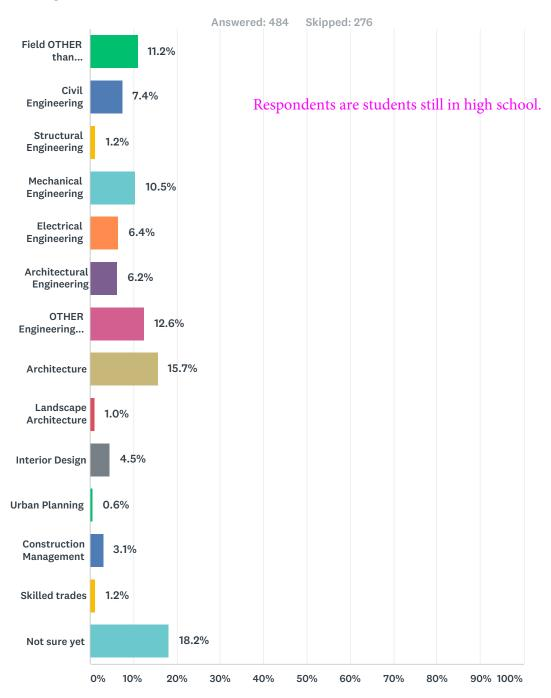
Answer Choices	Responses	
Continue in high school linked to Q. 10 and 11.	64.0%	449
Enter a two-year college Linked to Q. 12	4.4%	31
Enter a four/five-year college or university program :Linked to Q. 12	22.4%	157
Enter a skilled trades training program	0.9%	6
Start a job	2.3%	16
Join the military	0.4%	3
My plans are uncertain for now.	3.1%	22
Other. Please explain below.	2.6%	18
TOTAL		702

Q10 Do you intend to continue in ACE this fall?



Respondents to this question are students who will be in high school this fall.

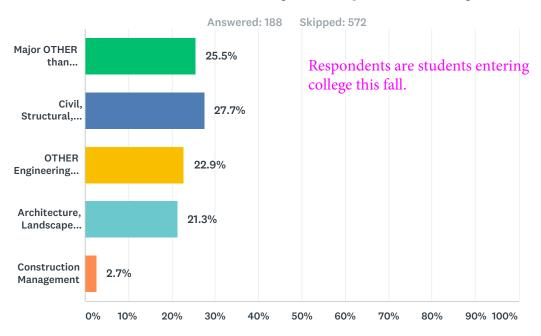
Q11 At present I am interested in a career in: (check one)



swer Choices	Responses	
Field OTHER than architecture, engineering or construction.	11.2%	54
Civil Engineering	7.4%	36
Structural Engineering	1.2%	6
Mechanical Engineering	10.5%	51
Electrical Engineering	6.4%	31
Architectural Engineering	6.2%	30

OTHER Engineering (e.g., chemical)	12.6%	61
Architecture	15.7%	76
Landscape Architecture	1.0%	5
Interior Design	4.5%	22
Urban Planning	0.6%	3
Construction Management	3.1%	1.
Skilled trades	1.2%	(
Not sure yet	18.2%	88
AL		484

Q12 In which field do you expect to major?



nswer Choices	Responses	
Major OTHER than architecture, engineering or construction.	25.5%	48
Civil, Structural, Mechanical or Electrical Engineering	27.7%	52
OTHER Engineering (e.g., chemical, aeronautical)	22.9%	43
Architecture, Landscape Architecture, Interior Design	21.3%	40
Construction Management	2.7%	5
DTAL		188

Q37 Please share any reactions to the ACE Mentor Program and explain how it has affected you, or not.

Answered: 303 Skipped: 457